

PUBLIC ENTITY JOINT INSURANCE FUND MEETING AGENDA June 21st, 2016

NIP Management - 900 Route 9 North Woodbridge, NJ - at 10:00am in the Conference Center

$\circ\,$ MEETING OF BOARD OF FUND COMMISSIONERS CALLED TO ORDER

$\circ~$ OPEN PUBLIC MEETING ACT STATEMENT

- In accordance with the Open Public Meetings Act, notice of this meeting was provided by:
 - 1. Sending sufficient notice to the Fund's designated newspapers, the Newark Star Ledger and The Times of Trenton
 - 2. Filing advanced written notice of this meeting with each member municipality; and
 - 3. Posting notice of this meeting on the Public Bulletin Board of all member municipalities.

• PLEDGE OF ALLEGIANCE

 SWEARING IN OF NEW FUND COMMISSIONERS Margaret Cherone – Town of West New York, Alternate Commissioner

• ROLL CALL

• APPROVAL OF MINUTES for 5/17/16 meeting

• ADOPTION OF RESOLUTIONS

- Resolution 18-16 Approving Certain Disbursements totaling \$1,086,614.91
- Resolution 19-16 Approving Claims Payments totaling \$816,163

• EXECUTIVE DIRECTOR REPORTS – Jonathan Hall (NIP Group)

- Fast Track Report
- Status of 2015 PEJIF Audit

• UNDERWRITING REPORT – Robert Smith (NIP Group)

o 2017 Renewal Update

• SAFETY DIRECTOR – A. Ven Graitis and D. Perillo (NIP Group)

- PEJIF Professional Training
- Distracted Driver Training
- Town Sponsored Events
- Hurricane/Storm Preparedness
- Repetitive Motion Injuries
- Reminder Seasonal Employees

• CLAIMS REPORT - Conrad Cyriax, James Renner & Robert Persico – (NIP Group)

- o Presentation Insurance Coverage by Victoria Peckerman of Shapiro Croland
- Presentation Decision on Recent Case by Peter P. Perla of Jasinski, P.C.



- MEMBER UPDATES in Alphabetical Order
- o City of East Orange
- City of Orange Township
- City of Passaic
- City of Perth Amboy
- City of Plainfield
- Borough of Roselle
- Township of Teaneck
- Town of West New York

• TREASURER'S REPORT (Patrick DeBlasio)

• NEW BUSINESS

• ADJOURNMENT



PUBLIC ENTITY JOINT INSURANCE FUND MEETING MINUTES May 17th, 2016 NIP Conference Center – 900 Route 9 North Woodbridge, NJ at 10:00am

MEETING OF THE GARDEN STATE MUNICIPAL JOINT INSURANCE FUND CALLED TO ORDER AT 10:05 AM.

OPEN PUBLIC MEETING ACT STATEMENT READ INTO RECORD

PLEDGE OF ALLEGIANCE

ROLL CALL OF FUND COMMISSIONERS

Ricardo Fernandez – City of Passaic Adam Cruz - City of Perth Amboy Karen Dabney – City of Plainfield Town of West New York - *Absent* Naiima Fauntleroy- City of East Orange David Brown – Borough of Roselle Dean Kazinci – Township of Teaneck City of Orange – *Absent*

APPROVAL OF MINUTES OF April 17th 2016 Meeting

MOTION: Commr. Fauntleroy SECOND: Commr. Dabney ABSTAIN: Fernandez

VOTE: ROLL CALL

Ricardo Fernandez – City of Passaic Adam Cruz - City of Perth Amboy Karen Dabney – City of Plainfield Town of West New York - *Absent* Naiima Fauntleroy- City of East Orange David Brown – Borough of Roselle Dean Kazinci – Township of Teaneck City of Orange – *Absent*



ADOPTION OF RESOLUTIONS

MOTION TO APPROVE RESOLUTIONS

- Resolution 16-16 Approving Certain Disbursements totaling \$5,578.35
- Resolution 17-16 Approving Claims Payments totaling \$445,273

MOTION: Commr. Dabney SECOND: Commr. Fauntleroy

VOTE: ROLL CALL

Ricardo Fernandez – City of Passaic Adam Cruz - City of Perth Amboy Karen Dabney – City of Plainfield Town of West New York - *Absent* Naiima Fauntleroy- City of East Orange David Brown – Borough of Roselle Dean Kazinci – Township of Teaneck City of Orange – *Absent*

EXECUTIVE DIRECTOR REPORT

• **Fast Track Report** – Mr. Hall presented the Fast Track Reports for December 2015 through March 2016 and discussed the results of the 2015 Year-End Actuarial Report.

SAFETY DIRECTOR (Anthony Ven Graitis and Debbie Perillo)

- **Presentation Body Worn Cameras John Moore of Response Law -** Recent legislation regarding Body Worn Cameras (BWC) was discussed. Challenges facing municipalities with the implementation, setting policies and procedures, along with the benefits, were also discussed during the presentation.
- Police Committee Recap The police committee meeting was held on 5/12 at the Rahway Public Library from 10:00 to 12:00. The member Police Departments and their leadership shared best practices for managing the video and the actions and behaviors captured by Body Worn Cameras, and discuss the introduction of Tasers to NJ law enforcement. Dr. John More JD, Response Law/ Cardinal Point Strategies, Captain Jonathan Parham, Linden Police Department, and Sgt. Robert Sanchez, Linden Police Department presented. A representative from TASER also was present to discuss their products and technology in general.
- **Distracted Driving Training Initiative** April was Distracted Driving Awareness Month and the Public Entity Joint Insurance Fund (PEJIF) is still offering free on line Distracted Driver training to all member municipal employees. The training is offered through our insurance partner, Safety National, who has also supported the very successful SERVE (Safety: Emergency



Responder Vehicle Education) driver training previously offered to emergency responders of the PEJIF. The goal is to use all 1,500 seats available to PEJIF members. So far, several hundred employees have been assigned the training.

- **Other Risk Control Services** Other risk control services including driver training, antiharassment/discrimination and Ethics training, site inspections, playground safety inspections, and policy and procedure assistance, are available upon request.
- **Requirements and "Right to Know" (surveys, labeling, requirements, etc.)** PEOSH has been visiting and inspecting other municipalities in the PEJIF and other areas throughout NJ. The Risk Control Bulletin distributed for May will contain a checklist and protocols for completing the Right to Know Survey, files, trainings and programs required. The bulletin will be emailed to all members. In addition, the PEJIF Risk Control Department offers a "Mock Inspection" for any interested members, so they can determine their needs for each reporting facility. Please contact the Risk Control Department to schedule if interested.
- Mental Health Awareness Month May is "Mental Health Awareness Month. Departments should be reminded of ways to relate to their residents who are suffering with mental health issues. The PEJIF Risk Control Department offers specific training on these issues, customized and tailored to the particular needs of each department or agency. Members should contact the PEJIF Risk Control Department for more information or to schedule these trainings.
- Creating Effective Safety Committee Meetings Risk Control discussed the effectiveness and benefit of developing and creating a good Safety Committee. The PEJIF Risk Control Department will email members a "Developing an Effective Safety Committee" Safety Bulletin. The Risk Control Department will be scheduling meetings with Member to discuss this topic in further detail..

MEMBER UPDATES - Each member gave an update on their respective Township/Borough/City since our last meeting.

TREASURER'S REPORT

• Mr. DeBlasio reported that monthly financial report and cash management account has been reviewed. He advised that the Fund has met all outstanding obligations and its financial position is secure. There were no questions.

NEW BUSINESS

SWEARING IN OF NEW FUND COMMISSIONER

City of Orange - Louis Copeland, Commissioner

OPEN FORUM



MOTION TO ADJOURN

Secretary Dabney made a motion to adjourn the meeting at 11:17am and Commissioner Fauntleroy seconded the motion. Motion carried unanimously.

Prepared by J. Hall.

Jonathan Hall

Ricardo Fernandez

ALSO PRESENT:

Jonathan Hall – NIP Robert Persico - NIP James Renner - NIP David Springer – NIP Steve Edwards - BGIA Madeline Delgado - NIP Kathy Martin- City of Passaic Maria Rivera – Perth Amboy Wayne Dietz – Skylands Risk Mgmt. Michael O'Connell – PQA Robert Smith – NIP Patrick DeBlasio – Treasurer Debbie Perillo – NIP John Moore – Response Law Anthony Ven Graitis - NIP Earl Miller - Advisor George Crosby – BGIA Francis J. Kelly – BGIA Zach Edelman – Fairview Nancy Fowlkes – InservCo Shanell Booker – InservCo Thomas Mooney – First MCO T. Fragoso – Scirocco Patty Fahy – Reliance Conrad Cyriax - NIP



MEMO TO: INSURANCE FUND CHAIRMAN FERNANDEZ

FROM: PATRICK J. DEBLASIO, CPA, CMFO, CGFM, -FUND TREASURER

Please be advised that the following is an update of the status of the Public Entity Joint Insurance Fund:

April May 2016 April May 2016 Beginning Cash Balance Operating Account-Bank of America Claims Fiduciary Account-Bank of America Claims TD Bank Custodial-Investments \$ 613,755,84 \$ 173,494,68 Total Balance \$ 858,332,14 \$ 173,692,62 Operating Account-Bank of America DBH Claims Fiduciary Account-Bank of America Claims-TD Bank \$ 416,511,47 \$ 397,718,50 Operating Account-Bank of America DBH Claims Fiduciary Account-Bank of America Claims-TD Bank \$ 416,511,47 \$ 397,718,50 Custodial-Deposits and Interest Income \$ 1,141,726,09 \$ 1,085,484,38 Disbursements: \$ 1,141,726,09 \$ 1,085,484,38 Disbursements \$ 1,141,726,09 \$ 1,085,484,38 Disbursements: \$ 1,141,726,09 \$ 1,085,484,38 Disbursements \$ 1,141,726,09 \$ 1,085,484,39 Claims-Fiduciary Account-Bank of America Claims-Fiduciary Account-Bank of America \$ 1,82,524,1	Joint Insurance	e Fund:		
Claims Fiduciary Account-Bank of America Claims-TD Bank 8,254 19 8,254 19 8,254 19 Total Balance \$ 858,332.14 \$ 11,493.85 11,199.15 Claims-TD Bank \$ 858,332.14 \$ 197,730.84 Receipts: \$ 958,332.14 \$ 197,730.84 Deat Claims Fiduciary Account-Bank of America Claims-TD Bank \$ 416,511.47 \$ 397,718.50 D&H Claims Fiduciary Account-Bank of America Claims-TD Bank \$ 416,511.47 \$ 397,718.50 Claims-TD Bank \$ 416,511.47 \$ 397,718.50 43,424,39 424,550.25 Claims-TD Bank \$ 1,141,726.09 \$ 1,085,484.38 0 Disbursements: \$ 1,141,726.09 \$ 1,085,484.38 0 Operating Account-Bank of America Claims-TD Bank \$ (1,802,327,39) \$ (1,127,026.01) Claims-TD Bank \$ 1,180,15 1,199,15 11,083,15 2,000.00 Total Disbursements \$ 197,730.84 \$ 129,772.33				•
Receipts:Operating Account-Bank of America D&H Claims Fiduciary Account-Bank of America Claims-TD Bank Custodial-Deposits and Interest Income\$ 416,511.47\$ 397,718.50 43,424.39Total Receipts\$ 1,141,726.09\$ 1,089,891 675,000.00252,516.72Total Receipts\$ 1,141,726.09\$ 1,085,484.38Disbursements: Operating Account-Bank of America Claims-TD Bank Custodial-Investments\$ (856,772.63)\$ (441,640.85) (43,424.39)Operating Account-Bank of America Claims-TD Bank Claims-TD Bank Custodial-Investments\$ (1,802,327.39)\$ (1,127,026.01)Total Disbursements\$ (1,802,327.39)\$ (1,127,026.01)Ending Cash Balance Claims-TD Bank Claims-TD Bank 	Beginning Cash Balance	Claims Fiduciary Account-Bank of America Claims-TD Bank	\$ 8,254.19 11,483.85	\$ 8,254.19 11,199.15
Operating Account-Bank of America D&H Claims Fiduciary Account-Bank of America Custodial-Deposits and Interest Income \$ 416,511.47 \$ 347,718.50 424,550.25 6790.23 10,698.91 675,000.00 252,516.72 Total Receipts \$ 1,141,726.09 \$ 1,085,484.38 Disbursements: \$ 1,141,726.09 \$ 1,085,484.38 Operating Account-Bank of America D&H Claims Fiduciary Account-Bank of America Claims-TD Bank Custodial-Investments \$ (43,424.39) (424,550.25) (7,074.33) (10,834.91) (250,000.00) Total Disbursements \$ (1,802,327.39) \$ (1,127,026.01) Ending Cash Balance Claims Fiduciary Account-Bank of America Claims Fiduciary Account Balance \$ 197,730.84 \$ 11,199.15 11,063.15 (40.64) 729.54 729.54 729.54 729.54 729.54 729.54 729.54 729.54 729.54 729.54 729.54 729.54 729.54 729.54 729.54 729.54 729.54 729.55.44 (252,564.44) 729.55.44		Total Balance	\$ 858,332.14	\$ 197,730.84
D&H Claims Fiduciary Account-Bank of America Claims-TD Bank Custodial-Deposits and Interest Income 43,424.39 6,790.23 6,790.23 10,698.91 675,000.00 424,550.25 6,790.23 10,698.91 675,000.00 Total Receipts \$ 1,141,726.09 1,085,484.38 1,085,484.38 Disbursements: \$ 1,141,726.09 1,085,484.38 \$ 1,085,484.38 Disbursements: \$ (456,772.63) 0,844 Claims Fiduciary Account-Bank of America Claims-TD Bank Custodial-Investments \$ (1,802,327.39) (10,834.91) (895,055.44) \$ (1,127,026.01) Ending Cash Balance Claims-TD Bank Claims-TD Bank Claims-TD Bank Claims-TD Bank Claims-TD Bank Claims-TD Bank Claims-TD Bank Custodial-Investments \$ 173,494.68 (1,127,026.01) \$ 129,572.33 (1,127,026.01) Ending Cash Balance Claims-TD Bank Claims-TD Bank Custodial-Investments \$ 173,494.68 (1,127,026.01) \$ 129,572.33 (1,127,026.01) Ending Cash Account Balance Claims-TD Bank Custodial-Investments \$ 173,494.68 (1,127,026.01) \$ 129,572.33 (1,063.15 (1,127,026.01) Beginning Investment Balance Change in accrued Income Change in Unrealized gain Income Received Realized Gain/Loss Transfer to/From Custodial Account \$ 2,687,928.84 (252,564.44) \$ 3,585,715.70 (640.64) (743.15 (3,676.13) 194.66 (2,514.77 Total Investment Account \$ 3,585,715.70 (52,564.44) \$ 3,331,349.26	Receipts:			
Disbursements:\$(856,772.63)\$(441,640.85)D&H Claims Fiduciary Account-Bank of America Claims-TD Bank Custodial-Investments\$(856,772.63)\$(441,640.85)Claims-TD Bank Custodial-Investments\$(13,424.39)(424,550.25)(7,074.93)(10,834.91)Total Disbursements\$(1,802,327.39)\$(1,127,026.01)Ending Cash Balance Claims-TD Bank Claims-TD Bank Claims-TD Bank Claims-TD Bank Custodial-Investments\$173,494.68\$129,572.33Total Cash Account Balance Change in accrued Income Change in Unrealized gain Income Received Realized Gain/Loss Transfer to/From Custodial Account\$2,687,928.84\$3,585,715.70Total Investment Account\$3,585,715.70\$3,331,349.26Total Investment Account\$3,585,715.70\$3,331,349.26	D&H Claims Fiduciary Claims-TD Bank	Account-Bank of America	\$ 43,424.39 6,790.23	\$ 424,550.25 10,698.91
Operating Account-Bank of America D&H Claims Fiduciary Account-Bank of America Claims-TD Bank Custodial-Investments \$ (856,772.63) \$ (441,640.85) (43,424.39) (424,550.25) (7,074.93) (10,834.91) (895,055.44) (250,000.00) Total Disbursements \$ (1,802,327.39) \$ (1,127,026.01) Ending Cash Balance Operating Account-Bank of America Claims Fiduciary Account-Bank of America Claims-TD Bank Custodial-Investments \$ 173,494.68 \$ 129,572.33 8,254.19 8,254.19 11,199.15 11,063.15 Custodial-Investments Total Cash Account Balance \$ 197,730.84 \$ 156,189.21 Beginning Investment Balance Change in accrued Income Change in Unrealized gain Income Received Realized Gain/Loss Transfer to/From Custodial Account \$ 2,687,928.84 \$ 3,585,715.70 1,793.61 (640.64) 743.15 (3,676.13) 194.66 2,514.77 Total Investment Account \$ 3,585,715.70 \$ 3,331,349.26	Total Receipts		\$ 1,141,726.09	\$ 1,085,484.38
D&H Claims Fiduciary Account-Bank of America Claims-TD Bank Custodial-Investments (43,424.39) (424,550.25) Claims-TD Bank Custodial-Investments (7,074.93) (10,834.91) Total Disbursements \$ (1,802,327.39) \$ (1,127,026.01) Ending Cash Balance Operating Account-Bank of America Claims Fiduciary Account-Bank of America Claims-TD Bank Custodial-Investments \$ 173,494.68 \$ 129,572.33 Total Cash Account Balance ©perating Account-Bank of America Claims-TD Bank Custodial-Investments \$ 173,494.68 \$ 129,572.33 Total Cash Account Balance \$ 173,494.68 \$ 129,572.33 \$ Beginning Investment Balance \$ 177,730.84 \$ 156,189.21 Beginning Investment Balance Change in accrued Income Change in Unrealized gain Income Received Realized Gain/Loss Transfer to/From Custodial Account \$ 2,687,928.84 \$ 3,585,715.70 Total Investment Account \$ 3,585,715.70 \$ 3,331,349.26	Disbursements:			
Ending Cash BalanceOperating Account-Bank of America Claims Fiduciary Account-Bank of America Claims-TD Bank Custodial-Investments\$ 173,494.68 \$ 129,572.33 8,254.19Total Cash Account Balance\$ 173,494.68 \$ 129,572.33 8,254.19\$ 1,1,063.15 4,782.82Total Cash Account Balance\$ 197,730.84 \$ 156,189.21Beginning Investment Balance Change in accrued Income Change in Unrealized gain Income Received Realized Gain/Loss Transfer to/From Custodial Account\$ 2,687,928.84 \$ 3,585,715.70 (3,676.13) 194.66Total Investment Account\$ 3,585,715.70 \$ 3,331,349.26	D&H Claims Fiduciary Claims-TD Bank	Account-Bank of America	\$ (43,424.39) (7,074.93)	\$ (424,550.25) (10,834.91)
Claims Fiduciary Account-Bank of America Claims-TD Bank Custodial-Investments 8,254.19 8,254.19 Total Cash Account Balance 11,199.15 11,063.15 Beginning Investment Balance \$ 197,730.84 \$ 156,189.21 Change in accrued Income Change in Unrealized gain Income Received Realized Gain/Loss Transfer to/From Custodial Account \$ 2,687,928.84 \$ 3,585,715.70 (640.64) 743.15 (3,676.13) 194.66 2,514.77 Total Investment Account \$ 3,585,715.70 \$ 3,331,349.26	Total Disbursements		\$ (1,802,327.39)	\$ (1,127,026.01)
Beginning Investment Balance \$ 2,687,928.84 \$ 3,585,715.70 Change in accrued Income 1,793.61 (640.64) Change in Unrealized gain 743.15 (3,676.13) Income Received 194.66 2,514.77 Realized Gain/Loss 895,055.44 (252,564.44) Total Investment Account \$ 3,585,715.70 \$ 3,331,349.26	Ending Cash Balance	Claims Fiduciary Account-Bank of America Claims-TD Bank	\$ 8,254.19 11,199.15	\$ 8,254.19 11,063.15
Change in accrued Income 1,793.61 (640.64) Change in Unrealized gain 743.15 (3,676.13) Income Received 194.66 2,514.77 Realized Gain/Loss 895,055.44 (252,564.44) Total Investment Account \$ 3,585,715.70 \$ 3,331,349.26	Total Cash Account Balanc	e	\$ 197,730.84	\$ 156,189.21
Total Investment Account \$ 3,585,715.70 \$ 3,331,349.26	Change in accrued In Change in Unrealized Income Received Realized Gain/Loss	come gain	\$ 1,793.61 743.15 194.66	\$ (640.64) (3,676.13) 2,514.77
Ending Cash and Investment Balance \$ 3,783,446.54 \$ 3,487,538.47			\$	\$ <u> </u>
	Ending Cash and Investme	nt Balance	\$ 3,783,446.54	\$ 3,487,538.47

		ACCT.NAME	Bank of America	
		BANK/ACCT#	Custody Investment Acct -602553.1	_
		DATE	From 05/01/16	To 05/31/16
BOOK BALANCE AS OF		05/01/16	\$	3,584,973.92
ADD DEPOSITS (PER BANK LEDGER)			
SUBTRACT:DISBURSEMENTS(PER B	ANK LEDGER)			253,624.66
BOOK BALANCE AS OF		05/31/16	\$	3,331,349.26
BALANCE PER BANK STATEMENT		05/31/16		\$3,331,349.26
ADD: DEPOSIT IN TRANSIT DATE	AMOUNT			
	TOTAL	0.00		0.00
SUBTRACT: CHECKS OUTSTANDING DATE CHECK#	AMOUNT			

		TOTAL		0.00	-	0.00
LIST ITEMS IN LE	DGER NOT ON ST	TEMENT				
DATE	AMOUNT					
		TOTAL	\$	-	-	0.00
LIST ITEMS ON S DATE	TATEMENT NOT IN AMOUN	-				
		TOTAL		-	_	0.00
ADJUSTED BANK	BALANCE(BOOK	BAL)AS OF		05/31/16	-	3,331,349.26
					Difference	0.00
PREPARED BY	Patrick J. DeBlasi	o, CPA	REVI	EWED BY Mary Fou	ılks	

notiif		ACCT.NAME	Bank of America		
		BANK/ACCT#	D & H Claims Fiduciary Acct -3810-3273-4856		
		DATE	From 05/01/16	To 05/31/16	
BOOK BALANCE AS OF		05/01/16	\$	8,254.19	
ADD DEPOSITS (PER BANK LEDGER)				424,550.25	
SUBTRACT:DISBURSEMENTS(PER B	ANK LEDGER)			424,550.25	
BOOK BALANCE AS OF		05/31/16	\$	8,254.19	
BALANCE PER BANK STATEMENT		05/31/16		\$47,879.92	
ADD: DEPOSIT IN TRANSIT DATE	AMOUNT				
	TOTAL	0.00	• · · · ·	0.00	
SUBTRACT: CHECKS OUTSTANDING DATE CHECK# Various Various-List	AMOUNT 39,625.73				
	TOTAL	39,625.73	-	(39,625.73)	
LIST ITEMS IN LEDGER NOT ON STAT	EMENT				
DATE AMOUNT					
	TOTAL	\$-	. .	0.00	
LIST ITEMS ON STATEMENT NOT IN L DATE AMOUNT					
	TOTAL	-	. .	0.00	
ADJUSTED BANK BALANCE(BOOK B	AL)AS OF	05/31/16	_	8,254.19	
			Difference	0.00	

 PREPARED BY
 Patrick J. DeBlasio, CPA
 REVIEWED BY
 Mary Foulks

pejif		ACCT.NAME	Bank of America	
PUBLIC ENTITY		BANK/ACCT#	Claims/Operating Account -3810-3	
		DATE	From 05/01/16	To 05/31/16
BOOK BALANCE AS OF		05/01/16	\$	173,494.68
ADD DEPOSITS (PER BANK LEDGER)	1			397,718.50
SUBTRACT:DISBURSEMENTS(PER B	ANK LEDGER)			441,640.85
BOOK BALANCE AS OF		05/31/16	\$	129,572.33
BALANCE PER BANK STATEMENT		05/31/16		\$159,335.56
ADD: DEPOSIT IN TRANSIT DATE	AMOUNT			
	TOTAL	0.00	_	0.00
SUBTRACT: CHECKS OUTSTANDING DATE CHECK# 03/16/16 284 05/10/16 298	AMOUNT 29,723.23 40.00			
LIST ITEMS IN LEDGER NOT ON STAT	TOTAL	29,763.23		(29,763.23)
DATE AMOUNT				
	TOTAL	\$-		0.00
LIST ITEMS ON STATEMENT NOT IN L DATE AMOUNT	-			
	TOTAL	-		0.00
ADJUSTED BANK BALANCE(BOOK B	AL)AS OF	05/31/16		129,572.33
			Difference	(0.00)
PREPARED BY Patrick J. DeBlasio	, CPA	REVIEWED BY	′ Mary Foulks	

	ACCT.NAME BANK/ACCT# DATE	TD Bank Claims Acct -430-2862184 From 05/01/16	To 05/31/16
	05/01/16	\$	11,199.15
)			10,698.91
ANK LEDGER)			10,834.91
	05/31/16	\$	11,063.15
	05/31/16		\$11,063.15
AMOUNT TOTAL	0.00		0.00
AMOUNT			
	ANK LEDGER) AMOUNT TOTAL	BANK/ACCT# <u>DATE</u> 05/01/16 05/31/16 05/31/16 AMOUNT TOTAL 0.00	BANK/ACCT# Claims Acct -430-2862184 From 05/01/16 05/01/16 \$ ANK LEDGER) 05/31/16 \$ 05/31/16 AMOUNT TOTAL 0.00

		TOTAL		0.00		0.00
LIST ITEMS IN L	EDGER NOT ON ST	ATEMENT				
DATE	AMOUNT					
		TOTAL	\$	-		0.00
LIST ITEMS ON S DATE	STATEMENT NOT II AMOU	-				
		TOTAL		-		0.00
ADJUSTED BAN	K BALANCE(BOOK	BAL)AS OF		05/31/16	_	11,063.15
					Difference	0.00
PREPARED BY	Patrick J. DeBlas	sio, CPA	REV	VIEWED BY Mary Foulks		

Public Entity Joint Insurance Fund Statement of Operations By Fund Year As of April 30, 2016

	As of April 30,			
	YTD 2016	Year Ended 2015	Year Ended 2014	Fund Balance
Underwriting Income	1,952,411	5,732,599	3,943,511	11,628,520
Loss Contingency Fund	50,605	131,528	69,398	251,530
Underwriting Income	2,003,016	5,864,126	4,012,909	11,880,051
Claim Expenses				
Losses	166,067	1,680,605	2,089,959	3,936,631
Loss Adjustment Expenses	13,350	402,766	113,683	529,799
IBNR	644,544	499,391	660,675	1,804,609
EPL Deductible & Co-Insurance	(6,500)	(93,829)	(164,318)	(264,647
Excess Recoveries	-	(100,000)	-	(100,000
WC	-		-	-
GL	-	-	-	-
AL	-	-	-	-
Property	-	(100,000)	-	(100,000
EPL/POL				
Corridor Retention Endorsement		-		-
All Lines Aggregate Stop	-	-	-	-
Total Claim Expense	817,461	2,388,932	2,700,000	5,906,393
Expenses				
Excess Premiums	812,753	2,424,689	1,538,932	4,776,374
General Administrative Expenses	490,879	1,469,005	1,005,562	2,965,445
Total Expenses	1,303,632	3,893,693	2,544,494	7,741,819
Underwriting Profit/(Loss)	(118,078)	(418,499)	(1,231,585)	(1,768,162
Net Realized/Unrealized Gains/(Losses)	2,106	4,664	2,880	9,650
nterest Income	1,328	8,238	8,344	17,909
Net Investment Income	3,434	12,902	11,224	27,559
Statutory Surplus (Deficit)	(114,644)	(405,597)	(1,220,362)	(1,740,603
1 10/01/0015	-	(418,890)	(1,231,408)	(1,650,298
at 12/31/2015	(114,644)	13,293	11,046	(90,304
Variance				
	(86,367)	(406,212)	(1,221,236)	(1,713,815

Overall Statistics

Total Members	7	7	6	2,488
Total Claims	298	1,297	893	
Total Open Claims	167	266	134	567
Total Case Reserve Per Claim	715	4,304	12,308	5,138
Net Loss Ratio**	22.9%	98.7%	143.4%	102.4%

* 2016 year data is annualized based on current trends ** Net loss ratios exclusive of IBNR.



RESOLUTION NO. 18-16

PUBLIC ENTITY JOINT INSURANCE FUND (Hereinafter the "FUND")

APPROVING CERTAIN DISBURSEMENTS

WHEREAS, the Bylaws of the PEJIF require that the Fund Commissioners approve all disbursements by a majority vote, and

WHEREAS, the attached bill of items sets forth certain bills or demands for monies;

NOW, THEREFORE BE IT RESOLVED, by the FUND's Board of Fund Commissioners that the attached bill of items totaling **\$1,086,614.91** is approved for payment.

Adopted: this day by the Board of Fund Commissioners

Chairman

June 21st 2016

Date

June 21st 2016

Secretary

Date

June 21st 2016- PEJIF Commissioners Meeting Bills List

Date: 6.4.16 Bills List #: 28



Notes _	<u>PAY TO</u>	DESCRIPTION	<u>Check #/WT</u>	Inve	oice Amt.
	HUB International	VOID RM fee #1 of 2 for 2016 for Roselle	#284	\$	(29,723.23)
	HUB International	RM fee #1 of 2 for 2016 for Roselle	#302	\$	29,723.23
	Patrick DeBlasio	Treasurer Services June 2016	#303	\$	416.64
	Princeton Public Affairs	Governmental Affairs Inv# June	#303	\$	416.67
	D& H Alternative	Claims Handling for Borough of Roselle from July 2016 to December 2016 \$8,750 & City of Passaic handling Fees \$3,666.67	#304	\$	12,416.67
	Connell Consulting	Proactive Supervision Class May 9th Perth Amboy & Plainfield	#305	\$	800.00
	Pringle Quinn Anzano	Fund Attorney Inv#39756	#306	\$	542.50
	The Star Ledger	Posting of Meeting Notice "Public meeting ACT"	#307	\$	20.15
	Bank of America	Invoice 27413337 - Custody Account Fees	#308	\$	1,250.00
		Total in Checks \$15,862.63			
		WIRE TRANSFERS	WT		
	NIP Management	PEJIF Continental Breakfast/Meeting Room for June 2016	WT	\$	150.00
	NIP Management	PEJIF Fees - Installment 1 adding the City of Orange	WT	\$	19,673.28
		Total Payments to NIP Management \$19,823.28			
	BGIA	inv#233006 Safety Nat'l Excess WC insyall 3 of 4	WT	\$	138,632.00
	BGIA	inv#233005 Lloyds of London Exccess Liab. Install 2 of 2	WT	\$	617,500.00
	BGIA	inv#233007 Travelers Property install 2 of 2	WT	\$	229,381.00
	BGIA	inv#232429 Safety Nat'l WC adding City of Orange	WT	\$	45,728.00
	BGIA	inv#233123 Travelers Boiler & Machinery install 2 of 2	ωт	\$	17,496.00
	BGIA	inv#231168 PEJIF Underwriting Manager Fee for Orange	WT	\$	2,192.00
		Total Wire Transfers \$1,070,752.28			
			Subtotal	\$	1,086,614.91
			Total	\$	1,086,614.91



RESOLUTION NO. 19-16

PUBLIC ENTITY JOINT INSURANCE FUND (Hereinafter referred to as the "FUND")

APPROVING CLAIMS PAYMENTS

BE IT RESOLVED by the Board of Fund Commissioners of the Public Entity Joint Insurance Fund that confirmation and authorization approval is made in issuance of the attached claims payments totaling **\$816,163** against the fund.

ADOPTED: this day before the Board of Fund Commissioners:

Chairman

June 21st 2016_____

Date

Secretary

June 21st 20166

Date



PEJIF MONTHLY PAYMENTS		
YEAR	2016	
MONTH	Мау	
D&H	Amount	Comments
PASSAIC		
WC	\$ 122,218.88 \$ 20,177.53	
LIABILITY, PROP & APD	\$ 20,177.53	
D&H		
PERTH AMBOY		
WC	\$ 32,533.86 \$ 53,120.41	
LIABILITY & PROP	\$ 53,120.41	
1		
Inservco PLAINFIELD		
WC		Unreported
LIABILITY & PROP		onreported
D&H		
WNY		
WC	\$ 99,433.86	
LIABILITY & PROP	\$ 99,433.86 \$ 48,800.39	
NIP & D&H		
Roselle		
WC	\$ 10,783.22	
Liability & Prop	\$-	
NID 9 Jacomico		
NIP & Inservco		
East Orange WC	\$ 308,538.97	
Liability & Prop	\$ 14,728.65	
	γ <u>1</u> 1 ,720.05	
D&H		
Teaneck	1	
WC	\$ 104,968.82	
Liability & Prop	\$ 104,968.82 \$ 858.25	
PEJIF Total for the month	816,163	

Public Entity Joint Insurance Fund

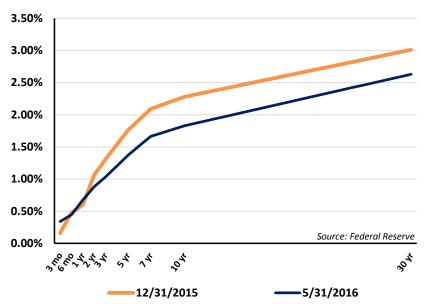
MONTHLY INVESTMENT REPORT

As of 5/31/2016



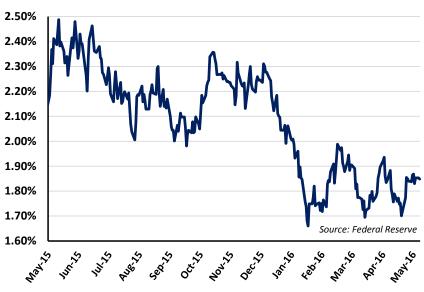
Prime Advisors, Inc.

Treasury Yields and World Bond Yields



Treasury Yield Curves

10 Year Yields



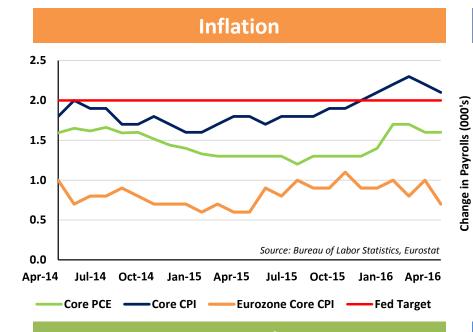
US Treasury Yields

	12/31/2015	5/31/2016
3 Month	0.16%	0.34%
2 Year	1.06%	0.88%
5 Year	1.76%	1.37%
10 Year	2.28%	1.83%
30 Year	3.01%	2.63%
		Source: Federal Reserve

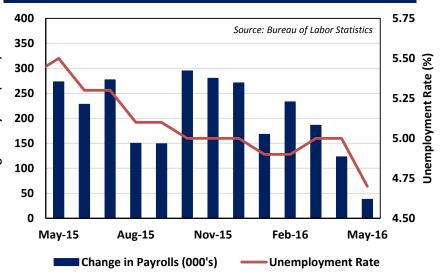
World Bond Yields

As of 05/31/2016	2 year	10 year
US	0.88%	1.83%
UK	0.42%	1.43%
Germany	-0.52%	0.14%
France	-0.44%	0.48%
Italy	-0.09%	1.33%
Spain	-0.11%	1.47%
Portugal	0.46%	3.03%
Japan	-0.26%	-0.14%
	Source:	Federal Reserve, Bloomberg

Key Fed Indicators



Employment



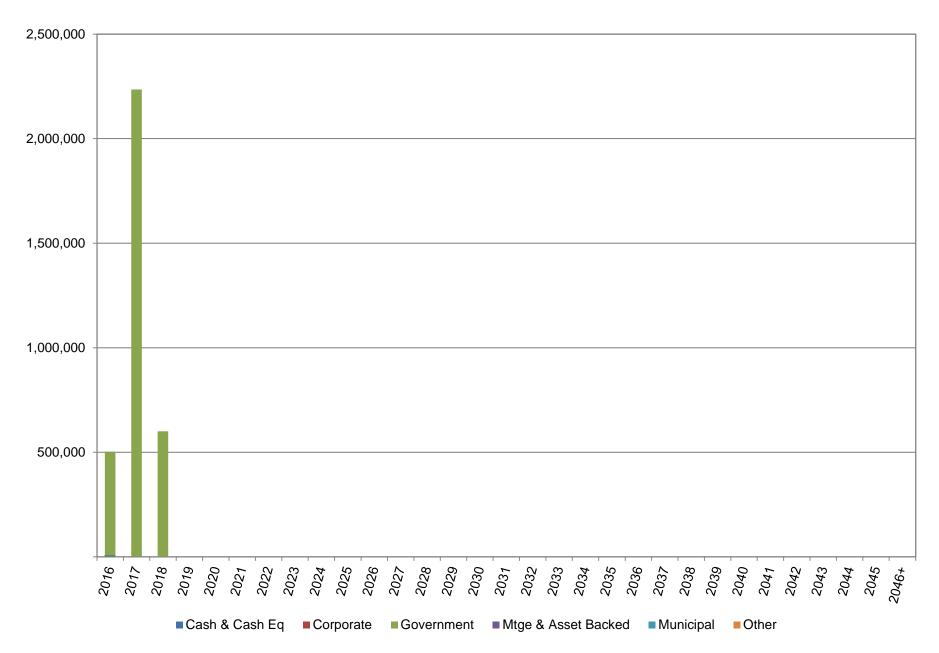
S&P 500 Index



WTI Crude



Maturity Schedule By Weighted Average Life



Effective Maturity Schedule

Year	Book Value	Tax Equiv. Book Yield	% of Total Book Value
2016	495,273	0.43	15%
2017	2,234,382	0.66	67%
2018	600,212	0.73	18%
2019+	0	0.00	0%
Subtotal	3.329.867	0.64	100%
(inc. ABS, Agcy, CMBS, C	Corp, Muni, UST)		
MBS	0	0.00	0%
TOTAL	3.329.867	0.64	100%

Portfolio Changes

Public Entity Joint Insurance Fund	06/30/2015	09/30/2015	12/31/2015	03/31/2016	05/31/2016
Treasury Yields					
2 yr Treasury Yield	0.64%	0.63%	1.06%	0.74%	0.88%
5 yr Treasury Yield	1.63%	1.38%	1.77%	1.22%	1.36%
10 yr Treasury Yield	2.33%	2.06%	2.28%	1.78%	1.83%
Book Statistics					
Tax-Equivalent Book Yield	0.29%	0.55%	0.53%	0.55%	0.64%
Book Value (\$)	1,999,958	3,150,758	2,905,568	2,909,519	3,337,166
Projected Tax-Equivalent Income, next 12 months (\$)	5,885	17,182	15,380	16,052	21,212
Unrealized Gains/(Losses) (\$)	136	3,081	(9,163)	(465)	(3,355)
YTD Realized Gains/(Losses) (\$)	0	0	666	0	21
Portfolio Risk Statistics					
Effective Duration	0.73	1.39	1.11	0.99	1.11
Convexity	0.01	0.03	0.02	0.02	0.02
Weighted Average Life	0.73	1.40	1.12	1.00	1.11
Average Rating	AAA	AAA	AAA	AAA	AAA
Portfolio Sector Allocation					
Treasury	69%	100%	99%	92%	100%
Agency	30%	0%	0%	0%	0%
Corporate	0%	0%	0%	0%	0%
Taxable Municipal	0%	0%	0%	0%	0%
Tax-exempt Municipal	0%	0%	0%	0%	0%
Mortgage Pass-Through	0%	0%	0%	0%	0%
CMOs	0%	0%	0%	0%	0%
ARMs	0%	0%	0%	0%	0%
Asset Backed	0%	0%	0%	0%	0%
CMBS	0%	0%	0%	0%	0%
Cash & Cash Equivalents	1%	0%	1%	8%	0%

Tax-Equivalent Total Return as of 05/31/2016 Inception Date: 08/01/2014

	Prime	Benchmark	Difference
Previous Month	-0.06%	-0.07%	0.01%
Quarter to Date	0.03%	0.07%	-0.04%
Year to Date	0.47%	0.51%	-0.04%
Since Inception	0.32%	0.32%	0.00%

Benchmark Composition:

100.0% PEJIF Duration Matched Treasury

Bond Purchases

Trade Date	CUSIP	Description	Security Type	S&P Rating	Moody's Rating	Coupon	Maturity Date	Call Date	Price	Cost	Pre-Tax Book Yield	Tax-Equivalent Book Yield
04/01/2016	912828F47	US TREASURY N/B	Treasury	AA+	Aaa	0.500	09/30/2016	N/A	100.03	145,046	0.44	0.44
04/01/2016	912828P20	US TREASURY N/B	Treasury	AA+	Aaa	0.750	01/31/2018	N/A	99.98	199,969	0.76	0.76
04/01/2016	912828UE8	US TREASURY N/B	Treasury	AA+	Aaa	0.750	12/31/2017	N/A	99.98	149,977	0.46	0.46
04/11/2016	912828UR9	US TREASURY N/B	Treasury	AA+	Aaa	0.750	02/28/2018	N/A	100.08	200,164	0.71	0.71
04/11/2016	912828UU2	US TREASURY N/B	Treasury	AA+	Aaa	0.750	03/31/2018	N/A	100.05	200,094	0.73	0.73
Total		-	-	-	_	-		-		895,250	0.64	0.64

Bond Sales, Calls & Maturities

Trade Date	Trade Type	CUSIP	Description	Security Type	S&P Rating	Moody's Rating	Coupon	Effective Maturity	Maturity Date	Price	Book Value	Realized Gain/(Loss)	Pre-Tax Book Yield	Tax-Equivalent Book Yield
05/02/2016 S	Sell	912828WQ9	US TREASURY	Treasury	AA+	Aaa	0.500	06/30/2016	06/30/2016	100.04	100,027	16	0.33	0.33
05/19/2016 S	Sell	912828F88	US TREASURY	Treasury	AA+	Aaa	0.375	10/31/2016	10/31/2016	99.97	149,954	5	0.44	0.44
Total											249,981	21	0.40	0.40



Detailed Portfolio Report

Portfolio Holdings Report

CUSIP	Date Acquired	S&P Rating	Moody's Rating	Quantity	Description	Coupon	Effective Maturity	Maturity	Original Cost	Book Value	Market Value	Unrealized Gain/(Loss)	Book Yield	Market Yield	Effective Duration	Avg Life	Convexity
Money Marl	ket																
99C001734	04/08/2016			7,300 BAI	NK OF AMERICA/MERRILL	0.00			7,300	7,300	7,300	0	0.00	0.00	0.00	0.00)
Total Mone	y Market			7,300					7,300	7,300	7,300	0	0.00	0.00	0.00	0.00)
Treasury																	
912828B74	07/21/2015	AA+	Aaa	200,000 US	TREASURY N/B	0.63	02/15/2017	02/15/2017	200,173	200,078	199,962	(116)	0.57	0.65	0.70	0.71	I 0.01
912828C73	07/31/2015	AA+	Aaa	225,000 US	TREASURY N/B	0.88	04/15/2017	04/15/2017	226,073	225,552	225,396	(156)	0.59	0.67	0.87	0.87	0.01
912828F47	04/01/2016	AA+	Aaa	145,000 US	TREASURY N/B	0.50	09/30/2016	09/30/2016	145,046	145,031	145,016	(15)	0.44	0.47	0.33	0.33	3 0.01
912828H29	04/27/2015	AA+	Aaa	250,000 US	TREASURY N/B	0.63	12/31/2016	12/31/2016	250,655	250,228	250,050	(178)	0.47	0.59	0.58	0.58	3 0.01
912828H78	06/29/2015	AA+	Aaa	200,000 US	TREASURY N/B	0.50	01/31/2017	01/31/2017	199,969	199,987	199,828	(159)	0.51	0.63	0.66	0.67	7 0.01
912828J92	07/31/2015	AA+	Aaa	225,000 US	TREASURY N/B	0.50	03/31/2017	03/31/2017	224,755	224,877	224,647	(230)	0.57	0.69	0.83	0.83	3 0.01
912828P20	04/01/2016	AA+	Aaa	200,000 US	TREASURY N/B	0.75	01/31/2018	01/31/2018	199,969	199,972	199,692	(280)	0.76	0.84	1.65	1.67	0.04
912828SY7	07/31/2015	AA+	Aaa	210,000 US	TREASURY N/B	0.63	05/31/2017	05/31/2017	209,927	209,960	209,777	(183)	0.64	0.73	0.99	1.00	0.01
912828TM2	09/10/2015	AA+	Aaa	200,000 US	TREASURY N/B	0.63	08/31/2017	08/31/2017	199,563	199,722	199,630	(92)	0.74	0.77	1.24	1.25	5 0.02
912828TS9	09/10/2015	AA+	Aaa	200,000 US	TREASURY N/B	0.63	09/30/2017	09/30/2017	199,376	199,593	199,562	(31)	0.78	0.79	1.33	1.33	3 0.02
912828TW0	09/30/2015	AA+	Aaa	200,000 US	TREASURY N/B	0.75	10/31/2017	10/31/2017	200,344	200,234	199,862	(372)	0.67	0.80	1.41	1.42	2 0.03
912828UA6	02/02/2016	AA+	Aaa	200,000 US	TREASURY N/B	0.63	11/30/2017	11/30/2017	199,446	199,544	199,428	(116)	0.78	0.82	1.49	1.50	0.03
912828UE8	04/01/2016	AA+	Aaa	150,000 US	TREASURY N/B	0.75	12/31/2017	12/31/2017	149,977	149,979	149,825	(155)	0.76	0.82	1.57	1.58	3 0.03
912828UR9	04/11/2016	AA+	Aaa	200,000 US	TREASURY N/B	0.75	02/28/2018	02/28/2018	200,164	200,152	199,632	(520)	0.71	0.86	1.73	1.74	0.04
912828UU2	04/11/2016	AA+	Aaa	200,000 US	TREASURY N/B	0.75	03/31/2018	03/31/2018	200,094	200,087	199,592	(495)	0.73	0.86	1.82	1.83	3 0.04
912828WQ9	04/20/2015	AA+	Aaa	100,000 US	TREASURY N/B	0.50	06/30/2016	06/30/2016	100,207	100,014	100,009	(5)	0.33	0.39	0.08	0.08	3 0.00
912828XP0	08/28/2015	AA+	Aaa	225,000 US	TREASURY N/B	0.63	07/31/2017	07/31/2017	224,763	224,856	224,604	(252)	0.68	0.78	1.16	1.16	6 0.02
Total Treas	ury			3,330,000					3,330,502	3,329,867	3,326,512	(3,355)	0.64	0.73	1.11	1.12	2 0.02
Grand Tota	I			3,337,300					3,337,801	3,337,166	3,333,811	(3,355)	0.64	0.72	1.11	1.11	0.02



PUBLIC ENTITY JOIN	T INSURANC	E FUND CERTIFICATES ISSUED 5	/1/2016 to 5	/31/2016
JIF Member	ISSUED	CERT HOLDER	COVERAGE	HOLDER DESCRIPTION
City of Passaic	5/4/2016	Boys & Girls Club of Patterson & Passaic	2016 GL/AL/WC	Certificate holder is included as additional insured (Premises Owner) as respects the City of Passaic Recreation Department's Women's Pick-Up Basketball Program. *
City of Passaic	5/13/2016	Marble Jam Kids	2016 GL/AL/WC	Evidence of insurance as respects the Autism Awareness Fun Run on 5/15/16 at Third Ward Veterans Memorial Park, 350 Passaic Avenue, Passaic NJ.
City of Passaic	5/13/2016	Hi-Line Wireless LLC	2016 GL/AL/WC	Certificate holder is included as an additional insured (Event Sponsor) as respects the Autism Awareness Fun Run on 5/15/16 at Third Ward Veterans Memorial Park, 350 Passaic Avenue, Passaic, NJ. *
City of Passaic	5/16/2016	State of New Jersey	2016 GL/AL/WC	The State of NJ is included as an additional insured (Grantor) as respects the funding grant for the City of Passaic Department of Human Services/Passaic Alliance. *
Township of Teaneck	5/26/2016	Teaneck Board of Education	2016 GL	Evidence of insurance as respects the Teaneck Police Department's use of the certificate holder's premises for the Junior Policy Academy from 8/8/16 through 8/16/16.
Township of Teaneck	5/26/2016	State of New Jersey	2016 GL	Evidence of insurance as respects the Sunshine Gardens Preschool sponsored by the Township of Teaneck.
City of Plainfield	5/13/2016	Union County Improvement Authority	2016 GL	Certificate holder is included as an additional insured as respects the City of Plainfield's use of the property / parking located at Plainfield Park Madison Property, 200 West Front Street on 6/26/16. *

PUBLIC ENTITY JOINT INSURANCE FUND CERTIFICATES ISSUED 5/1/2016 to 5/31/2016								
JIF Member	ISSUED	CERT HOLDER	COVERAGE	HOLDER DESCRIPTION				